

Office of the Chicago City Clerk



O2012-3215

Office of the City Clerk

City Council Document Tracking Sheet

Meeting Date:

4/24/2012

Sponsor(s):

Reilly, Brendan (42)

Type:

Ordinance

Title:

Grant(s) of privilege in public way for Verizon - 181 N

Dearborn St

Committee(s) Assignment:

Committee on Transportation and Public Way

ORDINANCE Verizon Acct. No. 207988 - 32 Permit No. 1100944

Be It Ordained by the City Council of the City of Chicago:

SECTION 1. Permission and authority are hereby given and granted to Verizon, upon the terms and subject to the conditions of this ordinance to maintain and use, as now constructed, two (2) Exterior mount(s) projecting over the public right-of-way adjacent to its premises known as 181 N. Dearborn St..

Said Exterior mount(s) at Lake measure(s):

Two (2) at one point four two (1.42) foot in length, and point five eight (.58) feet in width for a total of one point six five (1.65) square feet.

The location of said privilege shall be as shown on prints kept on file with the Department of Business Affairs and Consumer Protection and the Office of the City Clerk.

Said privilege shall be constructed in accordance with plans and specifications approved by the Department of Transportation (Division of Project Development).

This grant of privilege in the public way shall be subject to the provisions of Section 10-28-015 and all other required provisions of the Municipal Code of Chicago.

The grantee shall pay to the City of Chicago as compensation for the privilege #1100944 herein granted the sum of one hundred fifty (\$150.00) per annum in advance.

A 25% penalty will be added for payments received after due date.

The permit holder agrees to hold the City of Chicago harmless for any damage, relocation or replacement costs associated with damage, relocation or removal of private property caused by the City performing work in the public way.

Authority herein given and granted for a period of five (5) years from and after Date of Passage.

Alderman _______Brendan Reilly 42nd Ward


Multi Band Omni 698-960/1710-2700 MHz



7825700

V-Pol / 360° Az / 2.5 dBi

Omnidirectional

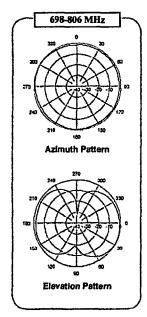


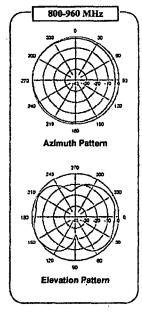
(Drawings are not to scale.)

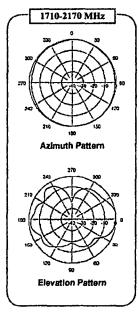
Electrical Specifications	The state of the s				
Frequency:	698-960 / 1710-2700 MHz				
Gain:	2.5 dBi				
Input Impedance:	50 ohms				
VSWR:	<2.5:1 (698-960 MHz) <2.0:1 (1710-2170 MHz) <2.5:1 (2170-2700 MHz)				
Polarisation:	Vertical				
Azimuth Beamwidth:	Omnidirectional				
Elevation Beamwidth:	50°				
Input Power:	50W				
Input Connector Type / Location:	N-Female connector / bottom				

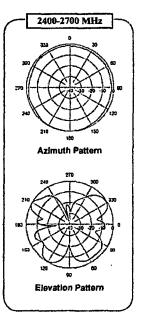
Mechanical Specifications				
Radome Color:	White			
Antenna Weight:	0.24 lbs (0.11 kg)			
Dimensions (L x Dia.):	7.7 x 1.1 in (195 x 28mm) dia / 8.9 in (225mm) including connector			
Wind loads (100mph; 160 km/h; 45 m/s):	1 lb (4 N)			
Mounting Interface:	4 x 0.135 in (3.4mm) dia. holes equally spaced on a 1.614 in (41mm) dia. bolt circle			

Optional Mounting Kit		<u> </u>	· 人名西西德特里斯
Part No: 505-173-5-003	Universal Wall / Cailing Mounting Kit		
Part No: XSL9254316	Wall Mounting Kit		
Part No: XSL9254317	 Wall or Pole Mounting, 30-53mm dia. pole		











Issue 1208 - © 2008 JAYBEAM Wireless reserves the right to modify or amend any antenna or specification without prior notice.