

Office of the Chicago City Clerk



Office of the City Clerk

City Council Document Tracking Sheet

Meeting Date:

4/24/2012

Sponsor(s):

Reilly, Brendan (42)

Type:

Ordinance

Title:

Grant(s) of privilege in public way for Verizon - 350 N

LaSalle Dr

Committee(s) Assignment:

Committee on Transportation and Public Way

ORDINANCE Verizon Acct. No. 207988 - 33 Permit No. 1100945

Be It Ordained by the City Council of the City of Chicago:

SECTION 1. Permission and authority are hereby given and granted to Verizon, upon the terms and subject to the conditions of this ordinance to maintain and use, as now constructed, two (2) Exterior mount(s) projecting over the public right-of-way adjacent to its premises known as 350 N. La Salle Dr..

Said Exterior mount(s) at W. Carroll measure(s):

One (1) at one point five eight (1.58) foot in length, and point five eight (.58) feet in width for a total of point nine two (.92) square feet.

One (1) at one point five eight (1.58) foot in length, and point five eight (.58) feet in width for a total of point nine two (.92) square feet.

The location of said privilege shall be as shown on prints kept on file with the Department of Business Affairs and Consumer Protection and the Office of the City Clerk.

Said privilege shall be constructed in accordance with plans and specifications approved by the Department of Transportation (Division of Project Development).

This grant of privilege in the public way shall be subject to the provisions of Section 10-28-015 and all other required provisions of the Municipal Code of Chicago.

The grantee shall pay to the City of Chicago as compensation for the privilege #1100945 herein granted the sum of one hundred fifty (\$150.00) per annum in advance.

A 25% penalty will be added for payments received after due date.

The permit holder agrees to hold the City of Chicago harmless for any damage, relocation or replacement costs associated with damage, relocation or removal of private property caused by the City performing work in the public way.

Authority herein given and granted for a period of five (5) years from and after Date of Passage.

Alderman _______Brendan Reilly 42nd Ward


Multi Band Omni 698-960/1710-2700 MHz



7825700

V-Pol / 360° Az / 2.5 dBi

Omnidirectional

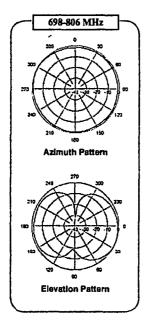


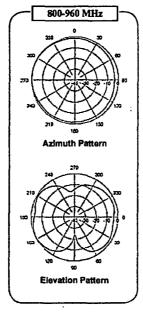
(Drawings are not to scale.)

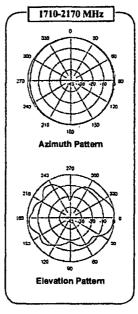
Electrical Specifications	
Frequency:	698-960 / 1710-2700 MHz
Gain:	2.5 dBi
Input Impedance:	50 ohms
VSWR:	<2.5:1 (698-960 MHz) <2.0:1 (1710-2170 MHz) <2.5:1 (2170-2700 MHz)
Polarisation:	Vertical
Azimuth Beamwidth:	Omnidirectional
Elevation Beamwidth:	50°
Input Power:	50W
Input Connector Type / Location:	N-Female connector / bottom

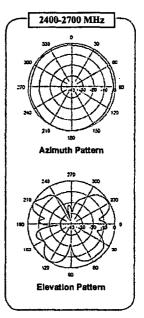
Mechanical Specifications	Supported the second of the se
Radome Color:	White
Antenna Weight:	0.24 lbs (0.11 kg)
Dimensions (L x Dia.):	7.7 x 1.1 in (195 x 28mm) dia / 8.9 in (225mm) including connector
Wind loads (100mph; 160 km/h; 45 m/s):	1 lb (4 N)
Mounting Interface:	4 x 0.135 in (3.4mm) dia. holes equally spaced on a 1.614 in (41mm) dia. bolt circle

Optional Mounting Kit	
Part No: 505-173-5-003	Universal Wall / Ceiling Mounting Kit
Part No: XSL9254316	Wall Mounting Kit
Part No: XSL9254317	Wall or Pole Mounting, 30-53mm dia. pole











Issue 1208 - © 2008 JAYBEAM Wireless reserves the right to modify or amend any antenna or specification without prior notice.