

Office of the City Clerk



Office of the City Clerk

City Council Document Tracking Sheet

Meeting Date:

2/13/2013

Sponsor(s):

Pope, John (10)

Type:

Order

Title:

Issuance of permits for sign(s)/signboard(s) at 9059 S

Commercial Ave

Committee(s) Assignment:

Committee on Zoning, Landmarks and Building Standards

City Council, meeting date: 2/13/13 Committee on Zoning, Landmarks, & Building Standards

ORDERED, That the Commissioner of the Building Department is hereby

directed to issue a sign per	mit to: (Contractor's name and address)
NEON PRISM EN	LECTRIC SIGN (0, INC.
	1 PARKWAY
BATAVIA, IL	60510
For the erection of a sign / s	signboard over twenty-four (24) feet in height and / or
over one hundred (100) squ	uare feet (in area of one face) at:
	signs: indicate Business Name and Address ings: must indicate that it is for Advertising
SNEAKER VILLA	
9059 5 Ca	MMERCIAL AVE
CH1C460, TC	
Dimensions:	34' x 3'3" = 110.5#
Height above grade:	14'
Such signs shall comply wit	h all provisions of Title 17 of the Chicago Zoning

Ordinance and all other applicable provisions of the Municipal Code of the City of

Chicago governing the construction and maintenance of outdoor signs, sign

boards, and structures.

Alderman, Ward

APPLICANT INFORMATION




APPLICATION TO USE THE PUBLIC RIGHT OF WAY


OFFICE U	SE ONLY	
DOB PERMIT #:		
AMNESTY ELIGIBLE?	□ YE8 .	D NO

LEC	GAL NAME (,	
PE	RMIT MAILI	NG ADDRE	SS: \	YEAKER 926 AR	CH ST.		DR REAR			
	Y: PHICK		<u> </u>	STATE:	PA			E: 19103		
	NTACT PEF			KOCH			TITLE: (CONSTRUCTIO	N MGIZ	
PH	ONE: 215	279 4	600	FAX: 2	15 27	9 5599	E-MAIL:	CHRIS. KO	CHE BUYILL	4.Cav
	U ILDING (ME: زیریز ۵					L SIMOW	ا مام ه	CBFRF B	i describi	
		200 5.			BUYD	SUITE	310	SPECT D	CUKEE-Z	
CIT				STATE:	PL		ZIP COD	E: 33156		
PH		5 670	5050	FAX:			E-MAIL:		-	
	SE OF TH List the prop Use only on	posed or ex	dsting u	se below a	and comp ay use typ	lete the work e.	sheet on pa	ge 3.		
TY	pe ·	HOW MA	NY2	BUILDING	G ADDRE	SS				
	16-215	32	114.1.1	905		· Can	MEACH	- 102		
	16-20-3	. ———					100	/ / / / /		
	····					· · · · · · · · · · · · · · · · · · ·			The second	
2.	Please encl	lose one sk	setch of	each prop	osed use	of the public	way, which	maps to scale	s the	
2.	proposed us indicated.	se(s) and it	s relatio	nship to s	urroundin	g right-of-wa	y. All measu	rements must	t be	
2.	proposed us indicated.	se(s) and it should also	e relations accurates	nship to s	urroundin	g right-of-wa	y. All measu	maps to scale rements must	t be	
	proposed usindicated. The prints s	se(s) and it should also sidewalks)	s relatio accurat	nship to s	urroundin	g right-of-wa	y. All measu	rements must	t be	
AF	proposed us indicated. The prints s light poles, PPLICAN ereby ceriffy	se(s) and it should also sidewalks). T CERTI that all st	accurat FICA	ely depict FION ats made	urroundin the locati	g right-of-wa	y. All measu perty line an	rements must	t be tles (meters,	
AF	proposed us indicated. The prints salight poles, PPLICAN ereby certify true to the	se(s) and it should also sidewalks). T CERTI that all st best of my	accurat FICA	ely depict FION ats made	urroundin the locati	g right-of-wa	y. All measu perty line an , tion, and th	rements musi d public facilit e attachmen	t be ties (meters, ts herein,	.4.c
AF	proposed us indicated. The prints s light poles, PPLICAN ereby certify true to the	se(s) and it should also sidewalks). T CERTI that all st best of my	accurat FICA Tatement	ely depict FION ats made and	urroundin the locati as part of belief.	g right-of-wa	y. All measu perty line an tion, and th	rements musi d public facilit e attachmen	t be tles (meters,	MGE
AF	proposed us indicated. The prints salight poles, PPLICAN ereby certify true to the	se(s) and it should also sidewalks). T CERTI that all st best of my	accurat FICA Tatement	ely depict FION ats made and	urroundin the locati	g right-of-wa	y. All measu perty line an tion, and th	rements musi d public facilit e attachmen	t be ties (meters, ts herein,	AGE
I he are	proposed us indicated. The prints s light poles, PPLICAN ereby certify true to the	se(s) and it should also sidewalks). T CERTI that all st best at my	accurat FICA Tatement	ely depict TION ats made a edge and	urroundin the locati as part of belief.	g right-of-wa	y. All measu perty line an tion, and th	rements musi d public facilit e attachmen	t be ties (meters, ts herein,	MGE
AF I he are BY F.E	proposed us indicated. The prints slight poles, PPLICAN ereby certify true to the IN. or SOC	se(s) and it should also sidewalks). T CERTI that all st best of my SIAL SECUI	accurate acc	ely depict FION Its made is edge and JMBER:	urrounding the locations part of bellef.	on of the pro the applica	y. All measu perty line an tion, and th	rements musi d public facilit e attachmen	t be ties (meters, ts herein,	MGE
AF I he are BY F.E AL	proposed us indicated. The prints so light poles, per light poles, ereby certificative to the light poles. In or SOC LDERMAL part of this a ose ward you demand the light per	se(s) and it should also sidewalks). T CERTI that all st best of my liAL SECUI N'S APP application pur proposed	accurate acc	ely depict FION Its made is edge and JMBER:	urrounding the locations part of bellef.	on of the pro the applica	y. All measu perty line an tion, and th	rements musi d public facilit e attachmen	t be ties (meters, ts herein,	MGE
AF I he are BY F.E AL	proposed usindicated. The prints slight poles, PPLICAN ereby certify true to the EN. or SOC LDERMAN part of this a ose ward you	se(s) and its should also sidewalks). T CERTICAL SECULATION IN THE SECULATION IN TH	accurate acc	ely depict FION Its made (edge and JMBER: the public	urrounding the locations part of bellef.	on of the pro the applica	y. All measu perty line an tion, and th TITLE:	rements musi d public facilit e attachmen	t be ties (meters, ts herein,	MGE
AF I he are BY F.E AL	proposed us indicated. The prints so light poles, per light poles, ereby certificative to the light poles. In or SOC LDERMAL part of this a ose ward you demand the light per	se(s) and it should also sidewalks). T CERTI that all st best of my liAL SECUI N'S APP application pur proposed	accurate acc	ely depict FION Its made (edge and JMBER: the public	urrounding the locations part of bellef.	on of the pro the applica	y. All measu perty line an tion, and th	rements musi d public facilit e attachmen	t be ties (meters, ts herein,	AGE



Department of Business Affairs and Consumer Protection (BACP) · Business Assistance Center (BAC)
Public Way Use Unit (PWU) · City Hall, Room 800 · 121 North LaSalle Street, Chicago, Illinois 60602
**WWW.cityofchicago.org/bacp · 312.74.GOBIZ (744.6249) · 312.742.1974 (TTY)





proposed signage Scale: NTS

West Elevation

BLAIR COMPANIES

web: blaircompanies.com project information

telephone: 814.949.8287

fax: 814.949.8293

address: 5107 Kissell Avenue Altoona PA 16601

client: SNEAKER VILLA address: 9059 5 Commercial Ave. Chicago, IL 60617

m number: 28979

date: 10.15.12

store #:


file name: SNV_28979_12 rendered: FD

revisions

These drawings are not for construction. The information contained herein is intended to express design intent only.

This original design is the sole property of the Blair Companies, it cannot be reproduced, copied or exhibited, in whole or part, without first obtaining written consent from the Blair Companies.





proposed signage Scale: NTS **South Elevation**



BLAIR COMPANIES

telephone: 814.949.8287 address: 5107 Kissell Avenue Altoona PA 16601 web: blaircompanies.com fax: 814.949.8293

project information

m number: 28979 date: 10.15.12 client: SNEAKER VILLA address: 9059 S Commercial Ave. Chicago, IL 60617 store #:

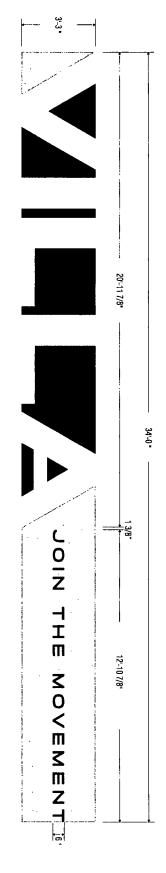
file name: SNV_28979_12 rendered: FD

revisions

These drawings are not for construction. The information contained herein is intended to express design intent only.

This original design is the sole property of the Blair Companies, it cannot be reproduced, copied or exhibited, in whole or part, without flist obtaining written consent from the Blair Companies.



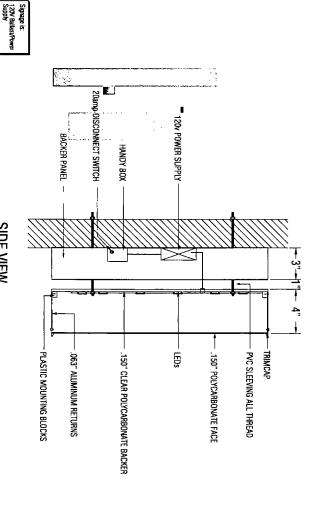


FACE LIT / BACK LIT CHANNEL LETTERS W/ BACKER PANEL

scale: 3/8"=1" Square Footage: 110.5 sq. ft.

REQUIRED : 2

FRONT VIEW



A "VILLA" HAS WHITE LEDS
B. "JOIN THE MOVEMENT" HAS RED LEDS
C. PANEL IS TO BE 3" DEEP USING 3" TUBING
LETTERS PINNED OFF THE BACKER PANEL 1".
AND .063 ALUM (FRONT & BACK)

NOTE:

TTLF GRAY VINYL ORACAL #8500-30-076 4. BACKER: 1ELL GRAY VINYL ORACAL #8500-30-076, RED VINYL ORACAL #8500-017

RED VINYL ORACAL #8500-017
3. BEHIND "JOIN... MOVEMENT"

2. BEHIND "VILLA"

CABINET, LETTER RETURNS, RETAINER: PAINT SEMI GLOSS WHITE

COLOR SCHEDULE:

5. FACE OF JOIN .. MOVEMENT.

RED VINYL ORACAL #8500-017

SIDE VIEW



BLAIR COMPANIES

web: blaircompanies.com fax: 814.949.8293 project information

telephone: 814.949.8287

address: 5107 Kissell Avenue Altoona PA 16601

client: SNEAKER VILLA address: 9059 S Commercial Ave. Chicago, IL 60617

m number: 28979 file name: SNV_28979_12 rendered: FD store #: date: 10.15.12

r

revisions

Þ.

These drawings are not for construction. The information contained herein is intended to express design intent only.

This original design is the sole property of the Blair Companies, it cannot be reproduced, copied or exhibited, in whole or part, without first obtaining written consent from the Blair Companies.

