

City of Chicago



Or2014-487

Office of the City Clerk

Document Tracking Sheet

Meeting Date: 10/8/2014

Sponsor(s): Reilly (42)

Type: Order

Title: Issuance of permits for sign(s)/signboard(s) at 600 N

Michigan Ave - 150 sq. ft. - north elevation

Committee(s) Assignment: Committee on Zoning, Landmarks and Building Standards

City Council

Meeting Date: 10-8-14
Committee on Buildings

(signs)

ORDERED, That the Commissioner of Buildings is hereby directed to issue a sign permit to: Chicago Sign and Light Company, 26w535 Saint Charles Road, Carol Stream, IL 60188

for the erection of an awning over 24 feet in height and / or over 100 square feet (in area of one face) at: Marshalls, 600 N Michigan Ave, Chicago, IL

Dimensions: Length 16 ft 8 in Height 9 ft

Height above grade to top of sign 23 Ft

North Elevation

TOTAL SQUARE FOOT AREA 150 sq ft

Such sign(s) shall comply with all applicable provisions of TITLE 17 of the Chicago Zoning Ordinance and all other applicable provisions of the Municipal Code of the City of Chicago governing the construction and maintenance of outdoor signs, signboards and structures.

Alderman, 42 Ward

DEPARTMENT OF BUILDINGS

Sign Permit Application

		811111111111111111111111111111111111111				T			
APPROVAL NUMBER	APPLICATION NUMBER	ANNUAL FEE	WORK CODE DRAWINGS YES				YES		
	100554597		A7			ATTACHE	ATTACHED NO		
DATE OF APPLICATION	08/08/2014		TYPE OF SIGN	AWNIN	1G	<u> </u>			
ADDRESS OF SIGN				FT	IN	T T	FT.	IN	
600 N MICHIGAN AVE, 60611-			LENGTH	16	8	HEIGHT	9	0	
BUILDING ORIGINAL PERMIT NUMBER			AREA	SQ FT 150		WEIGHT		LBS 250	
TYPE OF PERMIT NEW CONSTRUCTION (SIGN)			FT. SIGN HEIGHT ABOVE GRADE/ROOF 14						
PAYER OF ANNUAL INSPECTION MARSHALLS, MANAGER									
600 N MICHIGAN AVE			SHAPE OF SIGN REGULAR						
CHICAGO, IL 60611 (000)000-0000	1)	SIGN WILL READ MARSHALLS							
SIGN MANUFACTURER		─ ─┤ <u></u>							
KGD			NO OF LAMPS			TOTAL WATTAGE			
ADDRESS WHERE SIGN CAN BE SEEN I	PRIOR TO ERECTION		TYPE OF LAMP			<u>i · · · · · · · · · · · · · · · · ·</u>	·		
			NO OF BALLAST	TRANSFORMERS		INPUT OF TRA	NSFORMERS		
TICKET NUMBER RE									
TYPE OF SUPPORT FOR SIGN BUILDING			CONTRACTOR WILL INSTALL. N FEEDERS CUSTOMER LEADS						
SIGN BOARD SUPPORT MEMBERS OTHER			TYPE OF SWITCH						
ANNUAL FEE			LOCATION OF SWITCH						
CONSTRUCTION FEE	200.00		SIGN LOCATION		· · · · · · · · · · · · · · · · · · ·				
1017 B FEE		# for Zoning	AWNING, NORTH ELEVATION, 9' X 16' 8" (9" X 47" COPY						
TOTAL FEE	200.00		AREA) MARSHALLS, AT 14' ELEVATION						
AMOUNT PAID		c# for DCAP							
BALANCE DUE		<u>·</u>							
The undersigned certif	fy that the statements in this application are true	e and correct and that all work d	done under the propose	d nermit will cont	form to the reau	ements of the Chicas	o Municinal (Code	
	REG NO		BOND NO DYS	NO 0482722		REG NO	REG NO N93120		
ELECT CONTR			SIGN ERECTOR KGD ENTERPRISES SIGNER						
ADDRESS			ADDRESS						
		204 N GARY							
,		.	WHEATON II	., 60187					
SUPERVISOR SIGNATURE	SIGNATURE								
	The permit issued on this application will author	orize only signs here applied for	r If other signs are to t	pe erected they m	ust be covered by	additional permits	······		


City of Chicago Rahm Emanuel, Mayor



Department of Buildings Felicia Davis, Commissioner

A.A.

TYPE OF BUSINESS COMMERCIAL Other RETAIL	SIGN BOND REQUIRED? YES					
Name. MARSHALLS	COUNCIL ORDER REQUIRED X YES					
LIC #· 12328 Renewal Date	IS SPECIAL PERMISSION REQUIRED FROM CHIEF ELECTRICAL YES					
Projects Over:						
N Private Property						
Y Public Way Grant Permit # 1114134	IF YES, ATTACH LETTER OF REQUEST					
X Planned Development/Manufacturing PMD/PD#: 563 Zoning District: OTHER Other: PD	TIME STAMP					
TYPE OF SIGN:	†					
ADVERTISING ILLUMINATE MOVEABLE						
X BUSINESS FLASHING						
TOTAL STREET FRONTAGE OF LOT (IN FEET) 884						
TOTAL AREA OF NEW SIGN (SQ.FT.) 150		r e				
TOTAL AREA OF ALL SIGNS ON LOT (SQ FT) 1,365	İ					
HEIGHT OF SIGN ABOVE GRADE (TO TOP) 23ft 0in						
DISTANCE OF CURB LINE OUTER EDGE (ft) 15	SIGN CLERK	APPROVED FOR PERMIT				
DISTANCE OF STRUCTURE INNER EDGE (ft) 1						
DISTANCE FROM (ft)	REMARKS					
A PUBLIC PARK (OVER 10 ACRES)		·				
B EXPRESSWAY (IF LESS THAN 1,000 FT)						
C. RESIDENCE DISTRICT (ADVERTISING SIGNS ONLY)						
IF REPLACEMENT SIGN OR CHANGE OF FACE, WHAT DOES THE EXISTING SIGN READ?						
Original Payce:						
Landmark Hold: Status:	-					
ZONING (OFFICE USE ONLY)						
.						



HALO LIT CHANNEL LETTER SECTION (REMOTE) UL Label and exterior switch 1/4" CLEAR LEXAN BACK-White LED lighting 090' atumum face MARSHALLS Bue PMS 2955 C TJ Max Red PMS 186C HALO LIT CHANNEL LETTERS Two sets 4' 6" x 23' 7-3/8" (3.4 amp / 120v each) One set 1' 9" x 9' 2" (1.2 amp / 120v) Two sets 4' 7" x 21' 5-1/2" (3.4 amp / 120v each) One set 1' 10-1/4" x 8' 8" (1.2 amp / 120v) 23'-7 3/8" 21'-5 1/2" Face and side returns are the same color. .9-,1 "L .Þ 400 MACK DRIVE CROYDON, PA 19021 PH: 215.788.3898 FX: 215.788.7588 JONES SIGN Your Vision. Accomplished. Clent TJMAXX/MARSHALLS 600 N MICHIGAN AVENUE CHICAGO, IL 80811 SS# 57335-R8-2 Date .08.11.2014 Drawn By JD

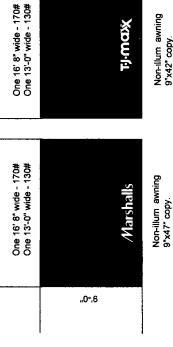
123 VOLT 20 AMP PRIMARY ECTRIC CIRCUITS BROUGHT TO SIGN AREAW FINAL CONNECTION BY OTHERS 10" WHIP-LENGTH REQUIRED NOTE: ALL ELECTRICAL PENETRATIONS TO BE ON ONE LINE (HORIZONTALLY)


POWER SUPPLIES ENCLOSED IN FABD ALUM RACEWAY MTD BEHIND WALL. LEL MRE LEADS TO RUN OUT OF THE SAME HORIZONTALLINE OF LETTER SET

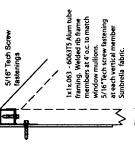
& POWER CONNECTION

PVC SLEEVE LINED WI SEALANT & BOLT ASSEMBLY INSTALLED TO FASTEN SIGN EXCESS SEALANT TOOLED AROUND PVC

AWNINGS







Aluminum frames are unpainted. Ends are open.

12' 4" clear

Non-Illum awning 9"x42" copy.

