

## City of Chicago

## Office of the City Clerk Document Tracking Sheet



Or2015-478

Meeting Date:

Sponsor(s):

Type:

Title:

Committee(s) Assignment:

7/22/2015

Arena (45)

Order

Issuance of permits for sign(s)/signboard(s) at 3925 N Cicero Ave Committee on Zoning, Landmarks and Building Standards

Committee on Zoning, Landmarks and Building Standards City Council Meeting Alderman John Arena – Ward 45 Sign Order

ORDERED, That the Commissioner of Buildings is hereby directed to issue a sign permit to:

My-Signguy.Com Inc. 5570 N. Lynch Chicago, IL 60630

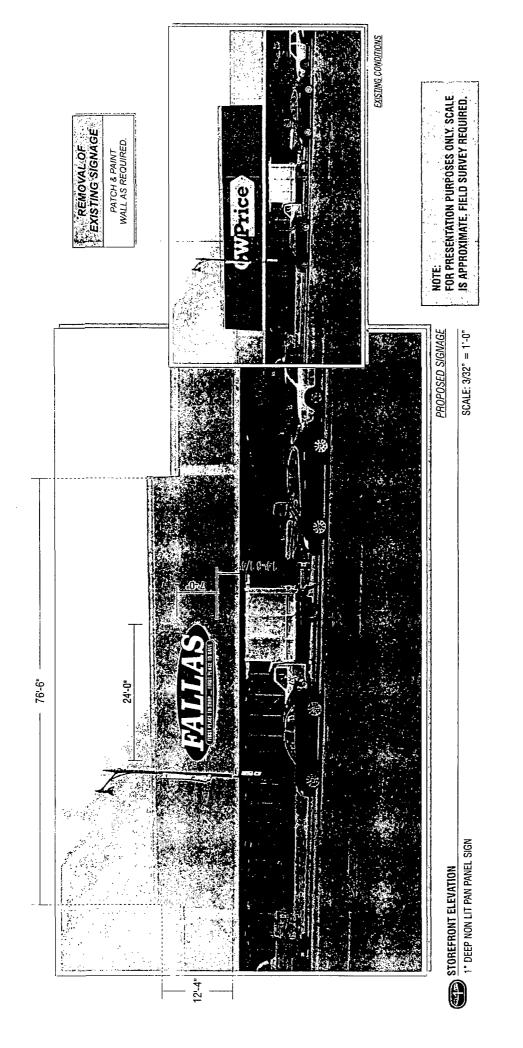
For the erection of a sign/signboard over 24 feet in height and/or over 100 square feet (in area of one face) at:

Fallas 3925 N. Cicero Ave. Chicago, IL 60641


Dimensions: length	_24'	height	7'
Height above grade/r	oof to top of si	gn	<u>22'feet</u>
Total Square Foot Ar	ea	_168	square feet
Elevation		WES	Т

Such sign shall comply with all applicable provisions of TITLE 17 of the Chicago Zoning Ordinance and all other applicable provisions of the Municipal Code of the City of Chicago governing the construction and maintenance of outdoor signs, signboards and structures.

Alderman John Arena Ward 45



CONCEPTUAL DRAWINGS ONLY: CONCEPTUAL DRAWINGS ONLY: Dragaevinghe.co.nggross.pgio.ago.nage.adv30s.co.sonstruction.drf.gl0	Average forlow written specifications.	Bigannes flory and YrAb AR he ir mprout be an awy no an Row for the properties of the consent flory and YrAb AR he reproduced an any manner without properties of the consent flore and the second sec
Revision of the second s	tri-discharmer of eff at 10 state architary capsules 03-di28/15-mrg-acid permitting into 03-di28/15-mrg-acid permitting into 03-di28/15-mrg-	vy-4/24).15-ming-add goose neek iamps basik 65-61/115-ming-add goose neek iamps 05-61/115-ming-del goose neek iamps
Pojeci: FALLAS #535	Location: 3925 N. CICERO AVE. CHICAGO, IL 60641	
ST ADAR	700 Parker Sq STE 205	Flower Mound, TX 75028 11. 800.675.6353



.

VV A DA DT	Projecti FALLAS #535	Revision	Approvals	CONCEPTUAL DRAWINGS ONLY: DioncEentual Drawings ONLY: Dionceptual Drawings Only:	SHEET
	Location: 3925 N. CICERO AVE.	01-4/3/15-mrg-chg.#1.1o.7		Aleader follow written specifications.	
	CHICAGO, IL 60641	02-4/16/15-mrg-del 2 side ancillary capsules			(
700 Parker Sq STE 205	Date: 4/3/15	03-4/28/15-mrg-add permitting info		ALL NIGH IS RESERVEU: This design has been created for you in connection with a project being	
Flower Mound, TX 75028	Sales: DH Designer: MRG	04-4/29/15-mrg-add goose neck lamps back		planned for you by AD ARL it may not be shown to anyone putside your	1
T. 800.675.6353	File Name: FALLAS #535 CHICAGO IL-06	06-6/1/15-mro-del ocose neck lamos			253

## SUPPLEMENTAL APPLICANT

This Supplemental Application must be completed and submitted along with the Sign Permit Application. All fields must be completed. If a field is not applicable you must answer "n/a" in the field.

DEPARTMENT OF BUILDINGS * * * * *
Application Number: 100600974 Date of Application: 62015
Address of property where sign will be erected: $1801$ W. DEVON
Does property have multiple addresses? 🗆 Yes 🛱 No
If yes, please list all addresses:
Is this building vacant? 🛱 Yes 🗆 No
If yes, is it registered under the Vacant Building Ordinance? Registration # No / Under Construction
Section 1 - Applicant
Applicant is the Owner (of the real property) $ abla$ Lessee (of the real property) $\square$
Name of Owner of Real Property: Extra Space StorAge
Address: 2795 E. Cotton WOOD PKWN #400 Sult LAKE City UT 84121
Phone #: 801-365-4644 Mobile #: N/A Email: JOMAND Extraspace. Com
Name of Lessee of Real Property:NA
Name: Address:
Phone #: Mobile #: Email: Email:
Section 2 - Contractors
Payer Company of Annual Inspection Fee:
Name of Contact of Payer Company: 1A OMAN
Name of Payer Company: Extra Space Storage Address: 2795 E. Cottorwood PKwy #4 Phone #: 801-365-4644 Mobile #: N/A Email: Joman a extrastorage spre.com
Electrical Contractor: <u>LIDN ELECTRIC</u>
Address: 12546 W. HArvey DR., NEW LENX IL License #: ECC 94939
Phone #: 108-32-2493 Mobile #: NA Email: apilon 2 pilon electric. Com
Website: N/A
Sign Erector: Lincoln Services
Bond #: Registration #:Registration #:
Address: P.O. BOX 64479, Chicker IL 60664
Phone #: 312545-8028 Mobile #: NA Email: Walsh405 2 Sbc.global. net
Website:

Picture or rendering must be attached depicting sign placement with before and after view. Section 2 continues on next page

Chylor Chicagol Sign Remin Application Continued at a second s
Expediter: LISA 11/41Sh
Address: 3556 S. Seeley Ave., #313 Chap 60009 License #:
Address: <u>3556 S. Septer Are.</u> , #313 Chip 60609 License #: Phone #:Mobile #:MA Email: <u>Isouralshid Granher. Lorn</u>
Website: NA
Section 3 - Sign and Structure Details
(Please check all that apply)
Sign Category:
On-Premise (Business ID): 🗖 Dynamic 🔀 Static
Business License # of Tenant Business:
Off-Premise (Advertising): 🗖 Dynamic 📮 Static
Temporary: 🗀 Special Event: 🗆
Sign will read (Please provide a description, picture and shop drawing): <u>EXTRA</u> SPACE STORAGE
Type of sign (Mark all that apply):
🗅 Awning 🔲 Canopy 🗅 Freestanding 🗀 Marquee 🖨 Projecting 🗖 Dynamic Image Display
🗖 Wall 🗖 Painted 🔀 Cabinet/Frame 🗖 Vinyl 🖨 Projected image 🗇 Flashing
High Rise Building 🗖 Hotel/Hospitals 🗖 Other buildings:
What is the dimension of the wall on which the sign will be installed? $200 \times 35$
Where is sign or sign structure mounted? □ Inside the building ⊠ Outside the building Is the sign or sign structure attached to a building or wall?: □ Yes □ No If yes, which wall of building? N E S W Is this a freestanding sign? □ Yes ⊠ No Location of sign on lot: N E S W Which direction does sign copy face? N E S W Does any portion of the sign, sign structure or attachments cover, obscure or obstruct an existing window in a residential unit
whether occupied or not?  Yes X No
Does any portion of the sign, sign structure, or attachments extend on or over the public way? 🗆 Yes 🗴 No
If yes, what is the public way use permit number?
Sign Panels: Back to back within 30 degrees of parallel 🔲 Yes 🔯 No
Number of Faces: 1 - Co
Sign Support Structure:  Pole  Roof  Ground  Sign Support Structure:  Pole  Roof  Ground  Sign Support Structure:  Pole  Pole  Roof  Pole  Pole
Does any portion of the sign or sign structure extend 24 inches above the roof line as
defined in 17-17-02149 of the Municipal Code of Chicago? 🗖 Yes 🛛 🖾 No
Picture or rendering must be attached depicting sign placement with before and after view.
Section 3 continues on next page

S. S. A. CITY OF CHICAGO SIGN PERMIT APPLICATION CONTINUEDS SUSTAINED
Section 3 continued
Dimensions of Sign Structure (i.e. cabinet, frame, awning, canopy)
Length:
Area: <u>2010</u> Sq Ft. Weight:Ibs.
Area: <u>2010</u> Sq Ft. Weight: <u>100</u> lbs. Shape of Sign: <u>Regular</u>
Sign Height above Grade:
From Grade to Bottom of sign or sign structure, whichever is lowest: <u>15</u> Ft.
From Grade to Top of sign or sign structure, whichever is highest: $24.16^{-1}$ Ft.
Is City Council Order required?* 🖾 Ves 🗖 No
*All signs in excess of 100 Square Feet in area OR in excess of 24 feet above grade require a City Council Order pursuant to Section 13-20-680 of the Municipal Code of Chicago
Dimension of Sign Elements pursuant to Section 17-12-0601 of the Chicago Zoning Ordinance:
Length: <u>21</u> Feet <u>0</u> Inches Height: <u>9</u> Feet <u>6</u> inches Area: <u>200</u> Sq Ft.
Electrical Contractor will install: Feeders: 🖾 Yes 🗆 No Customer Leads: 🗟 Yes 🗆 No Number of Lamps: <u>420</u> Total Wattage: <u>100</u> Type of Lamp: <u>0Hrek</u> Number of Ballast/Transformers: <u>NA</u> input of Transformers: <u>120 Y</u> Type of Switch: <u>Knife</u> Location of Switch: <u>0utsibe</u> Sign Static: 🖾 Yes 🗆 No Illuminated: 🖾 Yes 🗋 No If yes - External internal X Dynamic Image Display: 🗆 Yes 🖻 No (An affidavit of compliance is required for all dynamic image display signs pursuant to Section 13-20-675(d)(2) of the Municipal Code of Chicago.) Max Nits Max Foot Candles Message Time (Screen Hold):seconds Self Dimming Capability: $\Box$ Yes $\Box$ No What is the total of the sign face area devoted to dynamic image display? Sq Ft. Section 4 - Zoning Information
Zoning District or Planned Development #: <u>B3</u>
Is sign located in a special sign district?  Yes  No
If yes: 🗆 Michigan Avenue Corridor 🖾 Oak Street Corridor 🗀 State Street/Wabash Avenue Corridor
Total Street frontage of Zoning Lot:(Ft.)
Total Area of new sign: (Sq Ft.) Gross Area of all proposed signs:(Sq Ft.)
Total Area of all existing signs on Zoning Lot: (Sq Ft.)
Picture or rendering must be attached depicting sign placement with before and after view.
Section 4 continues on next page

## CITY OF CHICAGO SIGN PERMIT APPLICATION CONTINUED

Section 4 continued

Distance from outer edge of sign or structure to curb line: $10$ (FL)
Distance from inner edge of sign or sign structure to curb line: _31 (Ft.)
Distance from:
Public Park 10 acres or more: (DDD(Ft.)
Public Park 2 acres or more: 1000 (Fi.)
Expressway or Toll Road: 1000 (Ft.)
Lake Shore Drive: 1000 (Ft.)
Michigan Avenue (Oak St. to Roosevelt Rd.): N/A (Ft.)
Residential District: 80 (Ft.)
Residential building in a D district:
Existing off-premise/advertising signs on same slide of street?  Yes 2 No
In a B or C District:NA(Ft.)
In a D or M District $N/A$ (F1.)
Waterways: N/A (Ft.)
Section 5 - Sign Permit History
Does the proposed sign, change, alter or replace an existing sign? 🗆 Yes 📑 No
If yes, were permits issued for the sign being replaced, changed or attered? 🗆 Yes 🕱 No
If yes, please list each permit number and date each permit was issued:
Permit Number: Date issued:
Permit Number: Date issued:
Permit Number: Date issued:
Permit Number: Date issued:
Does the proposed sign change a static sign to a dynamic image display sign? 🛛 Yes 🛭 🕸 No
Does the proposed sign change or alter the square footage or the height of the sign or sign structure? 🗆 Yes 🏾 🖄 No
Does the proposed sign change an on-premise sign to an off-premise/advertising sign? 🛛 Yes 🔰 No
Section 6 - Attestation and Signatures
We, the undersigned, under penalty of perjury, do hereby affirm and attest that the above information is true, complete, and correct an
acknowledge that incorrect information is grounds to revoke or rescind a permit.
owner of Real Property: All Delman Date 6/22/2015
Lesses of Real Property: Date
Expeditor: Jun L. Walch Date 6/20/15
Supervising Electrician: Michael T. Trajebug Date
Sign Erector: Three Allohan Bate 6/20/15
Picture or rendering must be attached depicting sign placement with fefore and after view.

----

For Office Use			
ZONI	NG	PUBLIC WAY	
L			]
Sign Review Fee:	Total Fee: \$		
	Balance Due: \$		
		SAFTER ISSUANCE. IT IS SOLELY SSEE TO FILE FOR RENEWAL	


\* Once zoning fee is paid, this application is valid for a period of up to six months from payment date.

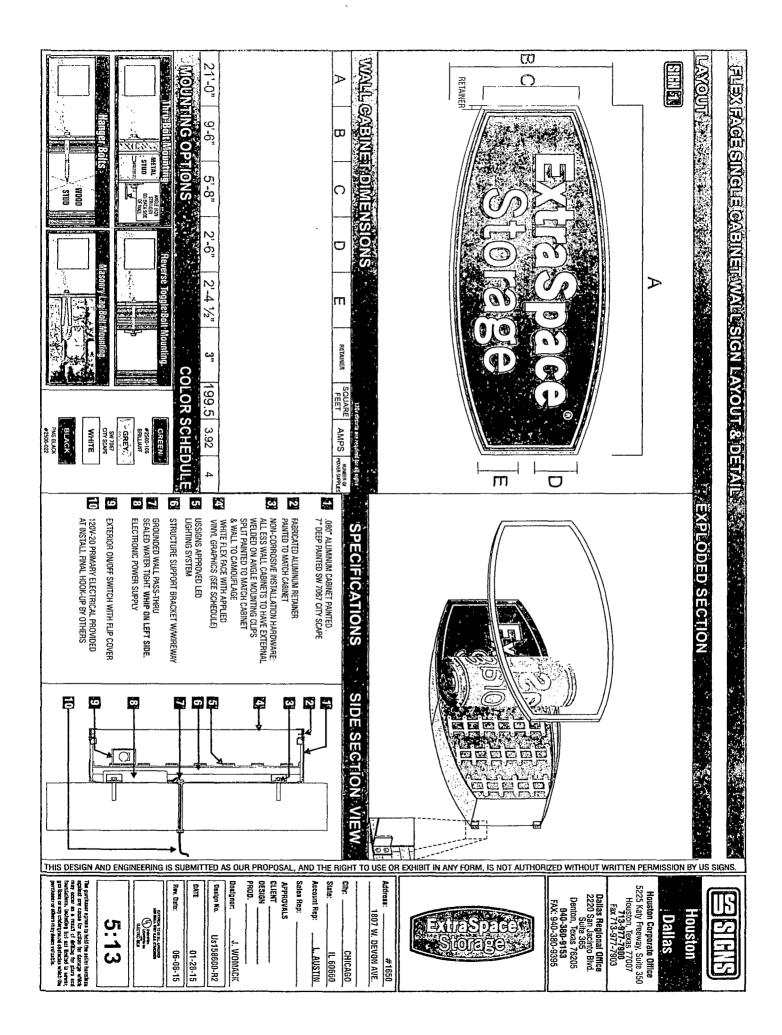
Applies to sign permits applied for on or after April 2, 2014.

City of Chicago Mayor Rahm Emanuel



Department of Buildings Felicia Davis, Commissioner





RA/ki 06/09/14 2718 114" X 252" CABINET 4) Jocketed	ESTIMATED PRODUCT B.O.M. PER SINGLE SIDED SIGN:       1) This design on         9 Each 701946-6WS201 - 20' Single Sided SignBox II       1) This design on         9 Each 701507-MODW - Modulor 60 Power Supply 12VDC       approval is prohits         16 Each 100' Roll of Jacksted Cable       10 This layout is         1 Each 100' Roll of Jacksted Cable       2) This layout is tested         OPTIONAL MOUNTING HARDWARE:       2) SloanLED highl         2 Each 401330-10 - 10 Each Bag of Couplers       3) SloanLED highl	114"	II LIGHTS LAID OUT 12° CENTER TO CENTER DOULAR 60 POWER SUPPLY CAN RUN UP TO 20' SINGLE SIDED SIGNBOX II LIGHTS BASED ON THE SIGNBOX II BEING MOUNTED 5-12° FROM THE FACE MATERIAL ENSIONS ARE IN INCHES UNLESS OTHERWISE STATED
Jacketed cable estimated assumes maximum run length of 15' per leg of the power supply.	d drawing are proprietary and the property of SloanLED. ited. based upon SloanLED product standards. SignBOX II and supplied information and drawings. To ensure accurate using customer's specific Signage requirements. y recommends applying Light Enhancement Paint (LEP) or n.	252" 252" 3,9,3,9,3,9,3,9,3,9,3,9,3,9,8,6,8,6,8,6,8,6,8,6,8,6,8,6,8,6,8,6,8	ORT GUDELINES FOR SIGNBOX II LIGHT. IG: SPACE SUPPORTS AT EVEN INTERVALS, BUT NO FURTHER APART THAN 6 TITNO: SPACE SUPPORTS AT EVEN INTERVALS, BUT NO FURTHER APART THAN LITS THE SIGNBOX II LIGHTS HAVE BEEN PLACED IN THE SIGN:
supply.	Any reproduction or use without prior written power supply quantities are ESTIMATES ONLY end product requirements, it is recommended that Light Enhancement Film (LEF) inside cabinet for		REPRESENTATIVE FOR MORE INFORMATION.