

## City of Chicago

## Office of the City Clerk Document Tracking Sheet



Or2016-692

Meeting Date:

Sponsor(s):

Type:

Title:

Committee(s) Assignment:

12/14/2016

Zalewski (23)

Order

Issuance of permits for sign(s)/signboard(s) at 3518 W 63rd St Committee on Zoning, Landmarks and Building Standards

#### COMMITTEE ON ZONING, LANDMARKS and BUILDING STANDARDS

(Signs)

ŧ

j)

ORDERED, That the Commissioner of Buildings is hereby directed to issue a sign permit to:

#### Doyle Signs, Inc 232 W Interstate Road Addison, IL 60101

For the erection of a sign/signboard over 24 feet in height and/or 100 square feet (in area of one face) at:

Gerber Collision & Glass 3518 W 63<sup>rd</sup> Street Chicago, IL 60629

Dimensions: Length: 26 feet - 11 inches Square Footage: 101

Height above grade/roof to top of sign: 17 feet - 9 inches- South Elevation

Such sign(s) shall comply with all applicable provisions of TITLE 17 of the Chicago Zoning Ordinance and all other applicable provisions of the Municipal Code of the CITY OF CHICAGO governing the construction and maintenance of outdoor sign, signboards and structures.

28 Ward A derman Michael R Zalewski

	OF CHICAGO EPARTI	<b>MEN</b> gn Permit		. <u>1</u>		LD	N	<b>35</b>
APPROVAL NUMBER	APPLICATION NUMBER	ANNUAL FEE	w	ORK CODE		DRAWI ATTAC		YES
DATE OF APPLICATION	12/05/2016		TYPE OF SIGN	FLAT O	R BOX			
ADDRESS OF SIGN 3518 W 63RD ST, 6062	29-		LENGTH	ғт 26	n H	IIEIGHT	FT 3	и 9
BUILDING ORIGINAL PERMIT NUMBER			AREA	sq ft 101		WEIGHT		lbs 200
TYPE OF PERMIT NEW CONSTRUCTION (SIGN) PAYER OF ANNUAL INSPECTION GERBER COLLISION & GLASS, GERBER COLLISION & GLASS			SIGN HEIGHT ABOVE GRADE/ROOF 14					
400 W GRAND AVE ELMHURST, IL 60126 (586)468-9437			SHAPE OF SIGN REGULAR SIGN WILL READ GERBER COLLISION & GLASS					
SIGN MANUFACTURER DOYLE SIGNS, INC ADDRESS WHERE SIGN CAN BE SEEN PRIOR TO ERECTION			NO. OF LAMPS TOTAL WATTAGE 287 840					
ADDRESS WHERE SIGN CAN BE SEEN PRIOR TO ERECTION			TYPE OF LAMP OTHER					
	INSPECTION CONTROL NUMBER		NO OF BALLAST/T	transformers 5		INPUT OF T 277	RANSFORMERS	
0 VLAE31106			CONTRACTOR	WILL INSTALL	N	-	EADS	_
SIGN BOARD SUPPORT MEMBERS NONE			TYPE OF SWITCH SPECIAL					
ANNUAL FEE			LUCATION OF SWITCH	OUTSIE	DE SIGN		· · · ·	
CONSTRUCTION FEE         400.00           1017 B FEE			OUTSIDE SIGN SIGN LOCATION INSTALLATION OF (1) SET OF INTERNALLY ILLUMINATED CHANNEL LETTERS TO BE MOUNTED TO THE SOUTH BUILDING ELEVATION.					

The understaned certify that the statements in this application are true and correct and that all work done under the proposed nermit will conform to the requirements of the Chicago Municipal Code

	REG NO.	E92684	BOND NOLALO 966 REG. NC	E92684	
ELECT CONTR DOYLE SIGINS INC		ELECTR	SIGN ERECTOR DOYLE SIGINS INC	SIGNER	
address 232 INTERSTATE RD - P.O. BOX 1068 ADDISON, IL 60101-			address 232 INTERSTATE RD - P.O. BOX 1068 ADDISON IL, 60101-		
SUPERVISOR SIGNATURE			SIGNATURE		

The permit issued on this application will authorize only signs here applied for If other signs are to be crected they must be covered by additional permits

City of Chicago

Rahm Emanuel, Mayor



Department of Buildings Judith Frydland, Commissioner

)

TYPE OF BUSINESS COMMERCIAL	Other:			SIGN BOND REQUIRED?		
Name:			COUNCIL ORDER REQUIRED X YES			
LIC #: Renewal Date:			IS SPECIAL PERMISSION REQUIRED FROM CHIEF ELECTRICAL			
				YES		
N Private Property				IF YES, ATTACH LETTER OF REQUEST		
Y Public Way Grant Permit #: 1125257				· · · · · · · · · · · · · · · · · · ·		
Zoning District: <u>B3</u>	ring PMD/PD#: _ Other: B3-1			TIME STAMP		
TYPE OF SIGN.						
	X ILLUMINATE	MOVEABLE	5			
X BUSINESS	FLASHING		75			
TOTAL AREA OF NEW SIGN (SQ.FT.)			101			
TOTAL AREA OF ALL SIGNS ON LOT (	SQ.FT.)		125			
HEIGHT OF SIGN ABOVE GRADE (TO '	 TOP)		9in			
			15	SIGN CLERK	APPROVED FOR PERMIT	
DISTANCE OF CURB LINE OUTER EDGE (ft) 15 DISTANCE OF STRUCTURE INNER EDGE (ft) 15						
				REMARKS		
DISTANCE FROM (ft):						
A. PUBLIC PARK (OVER 10 ACRES)						
B. EXPRESSWAY (IF LESS THAN 1,000	FT.)					
C. RESIDENCE DISTRICT (ADVERTISI)	NG SIGNS ONLY)	<u></u>				
"IF REPLACEMENT SIGN OR CHANGE OF FA READ?	CE, WHAT DOES THE EXIS	TING SIGN				
Original Payee:						
· ·						
Landmark Hold:	Status:					
ZONING (OFFICE USE ONLY)	<u></u>					
				•		
	2					
۰ ۱						
× ×		•				

.

¢

### CITY OF CHICAGO SIGN PERMIT APPLICATION CONTINUED Section 3 continued Dimensions of Sign Structure (i.e. cabinet, frame, awning, canopy) Length: 26 Feet 11 Inches Height: <sup>3</sup> Feet <sup>9</sup> Inches Depth: <sup>1</sup> Feet <sup>0</sup> Inches Area: 101 Sg Ft. Weight: 200 lbs. Shape of Sign: Regular Sign Height above Grade: From Grade to Bottom of sign or sign structure, whichever is lowest: 14 Ft. From Grade to Top of sign or sign structure, whichever is highest: 18 Ft. Is City Council Order required?\* ☑ Yes □ No \*All signs in excess of 100 Square Feet in area OR in excess of 24 feet above grade require a City Council Order pursuant to Section 13-20-680 of the Municipal Code of Chicago Dimension of Sign Elements pursuant to Section 17-12-0601 of the Chicago Zoning Ordinance: Length: 26 Feet 11 Inches Height: 3 Feet 9 inches Area: 101 Sq Ft. Electrical Contractor will install: Feeders: I Yes X No Customer Leads: X Yes I No Number of Lamps: 287 Total Wattage: 840 Type of Lamp: LED Number of Ballast/Transformers: 2 Input of Transformers: 277 Type of Switch: Toggle Location of Switch: Outside Sign Static: X Yes INO Illuminated: X Yes D No If yes - External Internal X Dynamic Image Display: Ves X No (An affidavit of compliance is required for all dynamic image display signs pursuant to Section 13-20-675(d)(2) of the Municipal Code of Chicago.) Max Nits \_\_\_\_\_ Max Foot Candles \_\_\_\_\_ Message Time (Screen Hold): \_\_\_\_\_seconds Self Dimming Capability: Yes INO What is the total of the sign face area devoted to dynamic image display? \_\_\_\_\_\_ Sq Ft. Section 4 - Zoning Information Zoning District or Planned Development #: B3-1 is sign located in a special sign district? Yes X No If yes: 🗆 Michigan Avenue Corridor 🗖 Oak Street Corridor 🗖 State Street/Wabash Avenue Corridor Total Street frontage of Zoning Lot: 75 (Ft.) Total Area of new sign: \_\_\_\_\_(Sq Ft.) Gross Area of all proposed signs: \_\_\_\_\_(Sq Ft.) Total Area of all existing signs on Zoning Lot: \_\_\_\_<sup>16</sup> (Su Ft.) Picture or rendering must be attached depicting sign placement with before and after view.

Section 4 continues on next page

CITY OF CHICAGO SIGN! PERMI	T ARPLICATION CONTINUED
Section 4 continued	
Distance from outer edge of sign or structure to curb line:	(Ft.)
Distance from inner edge of sign or sign structure to curb line:	(Ft.)
Distance from:	
Public Park 10 acres or more:	(Ft.)
Public Park 2 acres or more:	(Ft.)
Expressway or Toll Road:	(Ft.)
Lake Shore Drive: (F	t.)
Michigan Avenue (Oak St. to Roosevelt Rd.):	(Ft.)
Residential District: (Ft.)	
Residential building in a D district:	(Ft.)
Existing off-premise/advertising signs on same side of street?	Yes 😡 No
In a B or C District:	(Ft.)
In a D or M District:	(Ft.)
Waterways:	(Ft.)
Section 5 - Sign P	ermit History
Does the proposed sign, change, alter or replace an existing sign?	
If yes, were permits issued for the sign being replaced, changed	
If yes, please list each permit number and date each permit was	
Permit Number: Date issued:	
Permit Number: Date issued:	
Permit Number: Date issued:	· · · · · · · · · · · · · · · · · · ·
Permit Number: Date issued:	
Does the proposed sign change a static sign to a dynamic image	e display sign? 🗆 Yes 🖾 No
Does the proposed sign change or alter the square footage or the	e height of the sign or sign structure? 🗖 Yes 🛛 No
Does the proposed sign change an on-premise sign to an off-pre	
Section 6 - Attestation	n and Signatures
We, the undersigned, under penalty of perjury, do hereby affirm and atte	st that the above information is true, complete, and correct and
acknowledge that incorrect information is grounds to revoke or rescind a	a permit.
Owner of Real Property: 199 4. Multiples Z	-/18/16
11/4 Par	re <u>1/21/2016</u>
Expediter: Date	
Supervising Electrician: Terrence	J Doyle Date
Sign Erector: Terrence	a J Dovle_ Date
Picture or rendering must be attached depicting s	
5	

# CITY OF CHICAGO SIGN PERMIT APPLICATION CONTINUED

For Office Use	
G	PUBLIC WAY
I	<u>.</u>
	х.
Total Fee: \$	<u> </u>
Balance Due: \$	
	AFTER ISSUANCE. IT IS SOLELY SSEE TO FILE FOR RENEWAL
F	G


City of Chicago Mayor Rahm Emanuel



Department of Buildings Felicia Davis, Commissioner

# Inventory Recommendation Detail

N01



WWw.pattisonsign.com			rise	ISO 9001 2005 Certified Enterprise
Checked by: Scale: 3/4" = 1'- 0" Page: 1/3	By: Date:/ 2016 Scale:			2010
Draftsman. CR Barnard Date:	Approvat: Date:// 2016			Summary: Gerber Collision & Glass (GCG-084)
Customer: Gerber Collision & Glass Stc: \$084 Project: 3518 W. 63rd St Chicago, IL	Customer	Ø	DL1-3774 A XXX	Project Information: Case No.: 3774 Project ID
G 2816 MATTISON SIGN GROUP ALL BOATS RESERVED, NO PART OF THIS DRAWING MAY BE REPRODUCED IN ANY FORM WITHOUT WRITTEN PERMISSION FROM PATTISON SIGN GROUP				
410 N. Cedar Bluff Rd Suite 191 - Knoxville, TN 37923 Tel (865) 693-1105 - Fax (868) 694-1106 - Toll Free (866) 216-1976	-			
Powering Your Brand				

•

3/3" TOGGLE BOLTS	AG BOLTS	AG BOLTS W/ SHIELDS	ZINC-PLATED STEEL THREADED ROD THRU-WALL		Mounting Hardware Chart:
	٦ľ	•	•	MASON	ł۲
	•		•	WOOD	
	j	Ĵ	٠	METAL	

	•	c	в	A	*
PAINT TO MATCH BUILDING COLOR - T.B.D.	WHITE	WHITE #2447 ACRYLIC FACES	3M VINYL #3630-33 RED, 1st SURFACE	3M VINYL #3530-157 SULTAN BLUE, 1st SURFACE	Calors:

**୦୦୦** 

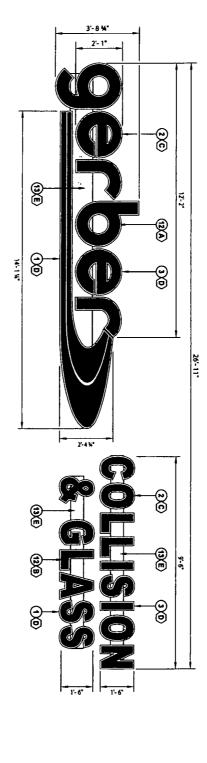
AYS PAINTED

TO MATCH

500

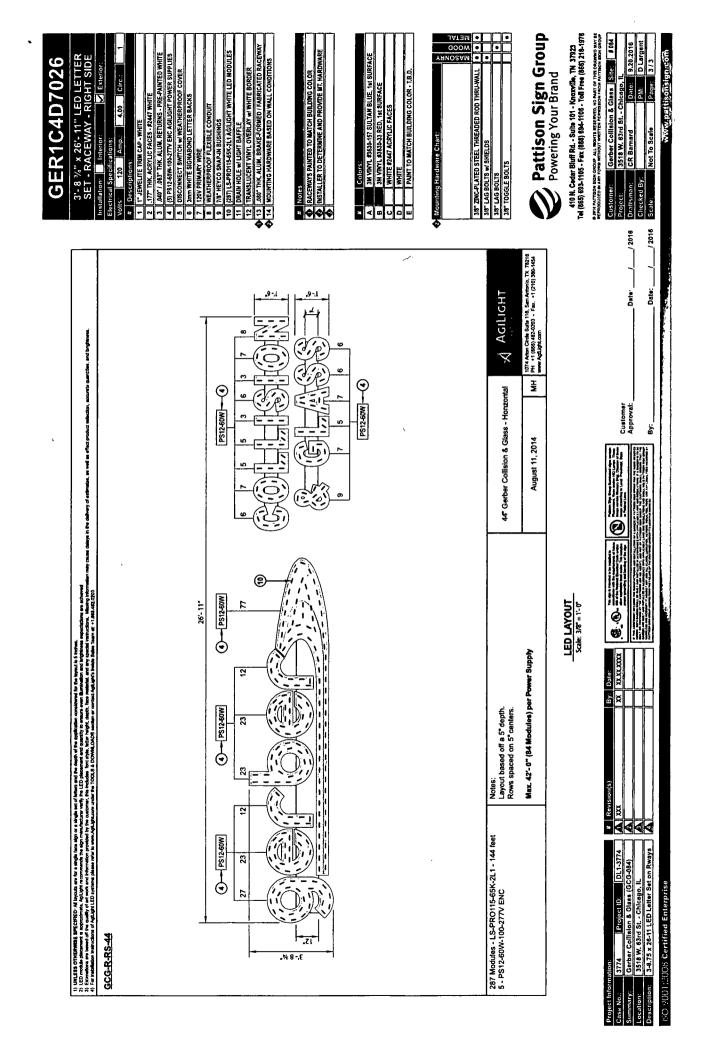
LER TO DETERMINE AND PROVIDE MT. HARDWI

Scale: 3/8" = 1'-0"



Project Information:     Project ID     DL1-3774     Revision(s)     Byr     Date       Case No::     5774     Project ID::     DL1-3774     N XXX     N XX     Normany       Summary     Get Collision & Glass (GCG-064)     A     A     N XX     N XXXXXXXX       Description:     34.75 x 36-11 LED Leiter Set on Rways     A     A     N XXXXXXXXXXXXXXXXXXXXXXXXXXXXXXXXXXXX	SECTION THRU LETTERS / RACEWAY Scale 3'= 1'-0'			
Particular Strategy       Provide Strategy       Provide Strategy       Provide Strategy         Provide Strategy       Provide Strategy       Provide Strategy       Provide Strategy       Provide Strategy         Provide Strategy       Provide Strategy       Provide Strategy       Provide Strategy       Provide Strategy         Provide Strategy       Provide Strategy       Provide Strategy       Provide Strategy       Provide Strategy       Provide Strategy         Provide Strategy       Provide Strategy       Provide Strategy       Provide Strategy       Provide Strategy       Provide Strategy       Provide Strategy       Provide Strategy       Provide Strategy       Provide Strategy       Provide Strategy       Provide Strategy       Provide Strategy       Provide Strategy       Provide Strategy       Provide Strategy       Provid Strategy       Provide Strategy </th <th>Argle Wedded Indide Argle Wedded Indide Riscowery BBD<sup>*</sup> Aum BBD<sup>*</sup> Aum COLLISION &amp; GLASS' RACEWAY Not to Scale</th> <th></th> <th></th> <th>M/K x 1 1/2" x 16 1/2" Amm. Fait Bar 30" Eye Bold 10" Fock-Up 10" X 10" Aum. 40" Holded to Ange 11/2" x 3/16" Aum. 40" Holded to Ange 11/2" x 3/16" Aum. 50" Fait Bar 11/2" x 3/16" Aum. 50" Fait Bar</th>	Argle Wedded Indide Argle Wedded Indide Riscowery BBD <sup>*</sup> Aum BBD <sup>*</sup> Aum COLLISION & GLASS' RACEWAY Not to Scale			M/K x 1 1/2" x 16 1/2" Amm. Fait Bar 30" Eye Bold 10" Fock-Up 10" X 10" Aum. 40" Holded to Ange 11/2" x 3/16" Aum. 40" Holded to Ange 11/2" x 3/16" Aum. 50" Fait Bar 11/2" x 3/16" Aum. 50" Fait Bar
	AIP TINC-PLATED STEEL THREADED ROD THRUMAUL O AND	INSTALLER TO DETENNINE AND PROVIDE UT. HARDWARE     Colors:     A Colors:     A DAVIN AND AND AND AND AND AND AND AND AND AN	a     Sum WHTE SIGNABOND LETTER BACKS       7     TOV FRIMARY WRE       8     WEATHEOPROF FLEXIBLE CONDUIT       9     TRF HEFCO SIMA-NA BUSINGS       10     (27) LS-PROTIS-65K-2LI A GLUCHT WHTE LED WODULES       11     (27) LS-PROTIS-65K-2LI A GLUCHT WHTE LED WODULES       12     TRANSH HOLE WI LOHT BAFFLE       13     SSG*THKL ACLUM, BRACE-CORRED FAIGHTOFIE RACEWAY       14     NOUNTING HARDWARE BASED ON WALL CONDITIONS       4     NOLGEWAY'S PAINTED TO MATCH BUILDING COLOR	GERALCAD7026 3'-8 %," x 26'- 11" LED LETTER SET - RACEWAY - RIGHT SIDE INSULATION TO INTERIOR INSULATION AND TO CITCLE INSULATION AND TO CITCLE I DESCRIPTIONS I DESCRI

.



# CITY OF CHICAGO SIGN PERMIT APPLICATION CONTINUED

Expediter:		
Address:		License #:
Phone #:	Mobile #:	Email:
Website:		
	Section 3 - Sign	and Structure Details
<u> </u>	یک میں <sup>س</sup> ال میں ایک میں میں دیکھی میں ایک میں میں کا میں میں کو میں کو میں میں ہوتا ہے کہ میں میں ہوتا ہے۔ ایک میں میں م	heck all that apply)
Sign Category:		
On-Premise (Business	s ID): 🗖 Dynamic 🗖 Static	
Business License # of	f Tenant Business:	
	ng): 🗖 Dynamic 🗖 Static	
Temporary: 🗖 🛛 Spec	ial Event: 🗖	
Sign will read (Please pro	vide a description, picture and s	hop drawing):
(	Gerber Collision & Glass	×
Type of sign (Mark all tha	t apply):	
🗖 Awning	Canopy 🛛 Freestanding 🛛	] Marquee 🛛 Projecting 🗖 Dynamic Image Display
🛛 Wali 🗆	Painted 🛛 Cabinet/Frame 🗖 V	inyl 🗖 Projected image 🗇 Flashing
- 🛛 High Ri	se Building 🖾 Hotel/Hospitals 🗖	Other buildings:
What is the	e dimension of the wall on which t	he sign will be installed? 75' (W) x 25' (H)
Is the sign or sign structu	? 🗆 Yes 🖄 No Location of sig	?: ⊠Yes □ No If yes, which wall of building? N E S W
Does any portion of the whether occupied or r		ents cover, obscure or obstruct an existing window in a residential unit
Does any portion of the si	gn, sign structure, or attachmen	ts extend on or over the public way? ⊠Yes □ No
If yes, what is the pub	lic way use permit number?	
Sign Panels: Back to back	within 30 degrees of parallel	Yes 🖾 No
Number of Faces:1	l	
Sign Support Structure:	🛛 Pole 🗖 Roof 🗖 Ground 🛛 Bu	uilding 🛛 Windows 🗆 Other:
	ne sign or sign structure extend 24 149 of the Municipal Code of Chic	
Picture or	rendering must be attached dep	icting sign placement with before and after view.

(3)